PRIME LOCATION-HEART OF BUCKHEAD

HARD CORNER PEACHTREE AND PHARR RD
ATLANTA, GA

AVAILABLE FOR SHORT TERM LEASE 9,200+/- SF – WILL DIVIDE

CONTACT

ED LEE

404-233-8450

welee@bellsouth.net



www.capitalpropertiesgroup.com

Disclosure: All information is deemed reliable, but is not warranted

PEACHTREE RD AND PHARR RD TABLE OF CONTENTS

- I. PROPERTY INFORMATION
- II. LOCATION MAP
- III. AERIALS
- IV. LEASING PLAN
- V. DEMOGRAPHICS

PEACHTREE RD AND PHARR RD PROPERTY INFORMATION

A landmark location Located In the heart of the prestigious Buckhead neighborhood at the

intersection of

Peachtree and Pharr Rd

BUCKHEAD ATLANTA NOW OPEN ACROSS THE STREET!

KEY ELEMENTS OF PROPERTY

LOCATION: SW corner Peachtree Rd and Pharr Rd heart of Atlanta's

prestigious and historic Buckhead area

AREA

RESTAURANTS Brio, Chops Lobster Bar, Nava, Seasons 52, The Atlanta Fish Market,

Capital Grille, J. Christopher's Fellini's Pizza, 103 West, Fado, Shake Shack, American Cut Steak House, American F&B, Corso Coffee, Doraku sushi, Georgetown Cupcake, Gypsy Kitchen, Le Bilboquet, Lugo caffe, Southern

Gentlemen Thirteen Pies

AERIAL RETAIL: Barnes and Noble , Publix, North Face, Whole Foods, Buckhead Atlanta

600,00 sf Luxury Development including: Akris, Bella bag, Christian Louboutin, diptyque, Helmut Lang, Theory, Tod's, Jimmy Choo, Brunello Cucinelli, Canali, Etro, Hermes, L'Occitane, Montclair, Scoop NYC, Dior and

Spanx

AVAILABLE SPACE: 9,200 sf +/1 available for short term lease- DIVISIBLE

3002 Peachtree- former \$3 café- 9200+/- sf

20 Pharr rd- 1815+/- sf- **LEASED**

30 Pharr rd-3220+/-sf- LEASED

50 Pharr rd- 800+/- sf- LEASED

54 Pharr rd- 1600+/- sf- LEASED

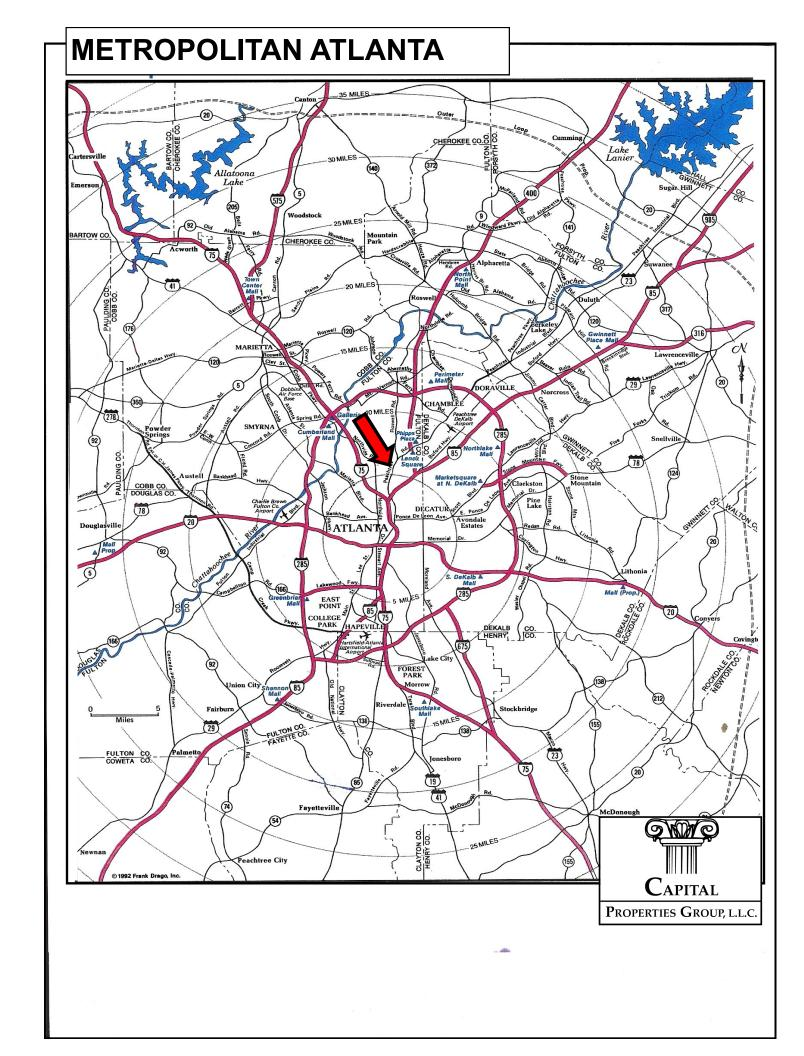
ACCESS: Excellent visibility and frontage along Peachtree and Pharr road with a

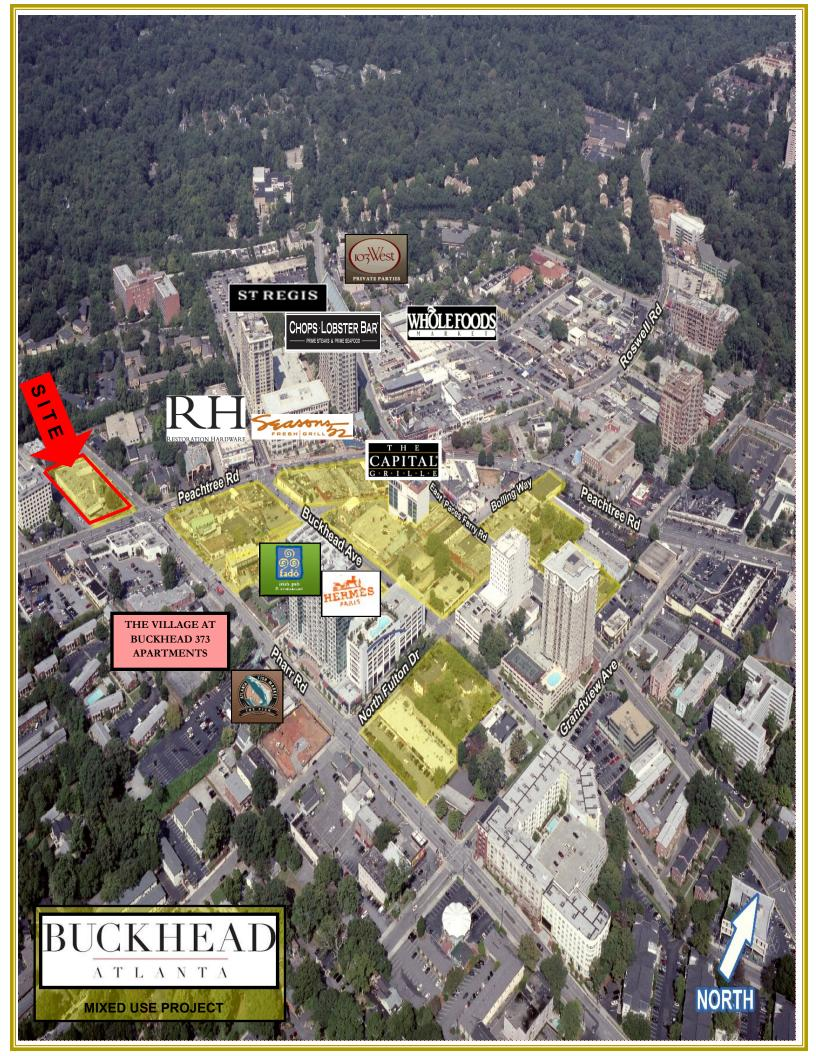
fully signalized intersection.

TRAFFIC

COUNTS: 19,850 VPD on Peachtree North of Pharr

33,330 VPD on Peachtree South of Pharr





BUCKHEAD ATLANTA IMAGES





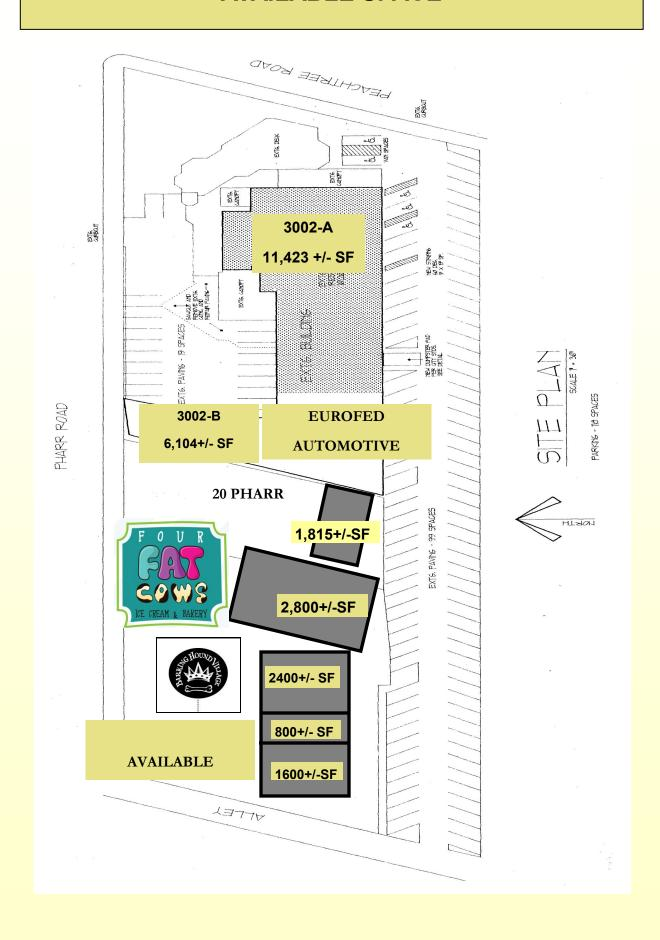
BUCKHEAD ATLANTA



PEACHTREE AND PHARR RD PROPERTY AERIAL



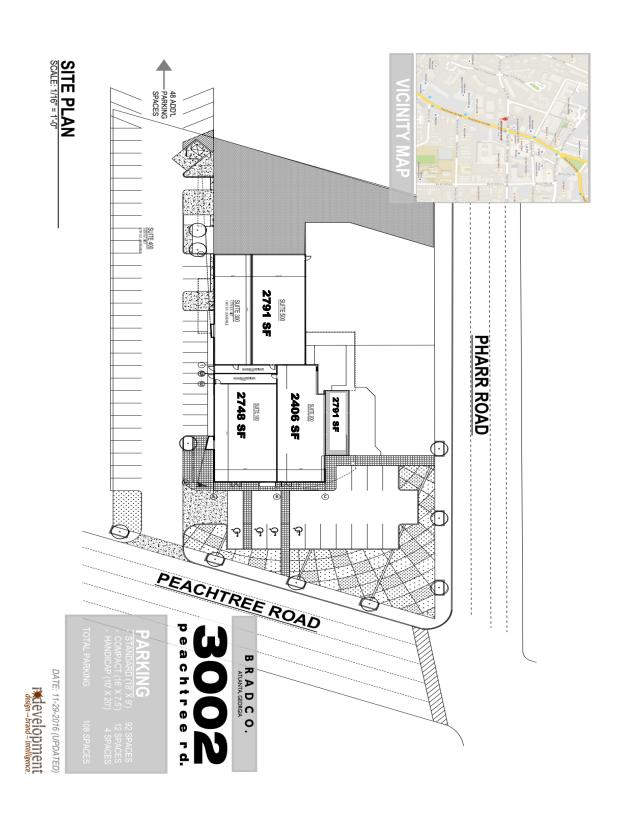
AVAILABLE SPACE



PEACHTREE RD AND PHARR RD DEMOGRAPHICS

DESCRIPTION	3 - MILE RADIUS	5 - MILE RADIUS	7 - MILE RADIUS
POPULATION 2011	116,893	301,378	578,799
PROJECTION 2016	130,154	329,252	627,997
HOUSEHOLD 2011	57,586	318,375	253,748
AVERAGE HH INCOME 2011	117,417	105,518	90,146
MEDIAN AGE FEMALE 2011	37.57	35.52	35.44
MEDIAN AGE MALE 2011	36.84	35.19	34.8

3002 OVERALL FLOOR PLAN



3002 FRONT SPACE FLOOR PLAN

